# Rising to the challenge of multidrug-resistant Gramnegative bacteria

Jon Otter, PhD FRCPath Imperial College Hospitals NHS Trust

Hosted by Prof. Jean-Yves Maillard Cardiff University, Wales

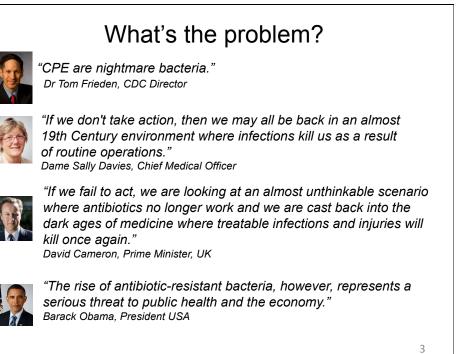
Imperial College Healthcare

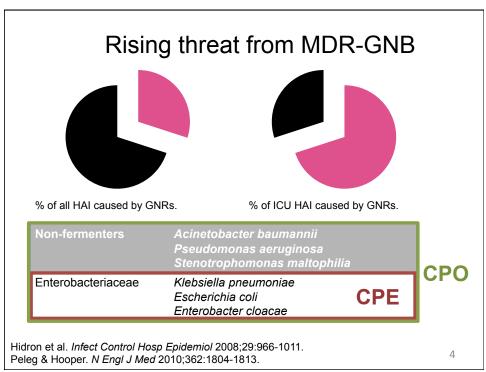
www.webbertraining.com

December 10, 2015

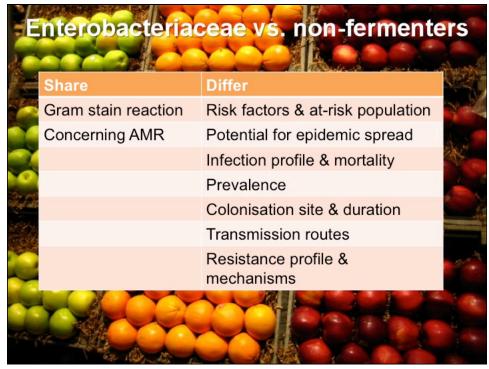


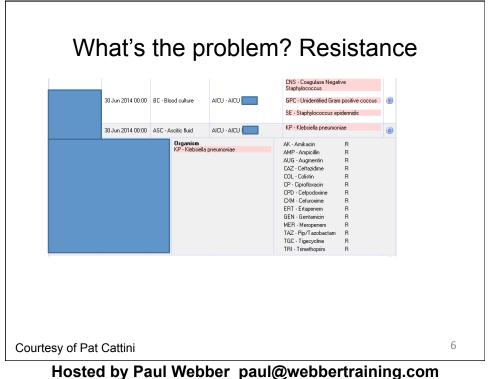
Hosted by Paul Webber paul@webbertraining.com www.webbertraining.com





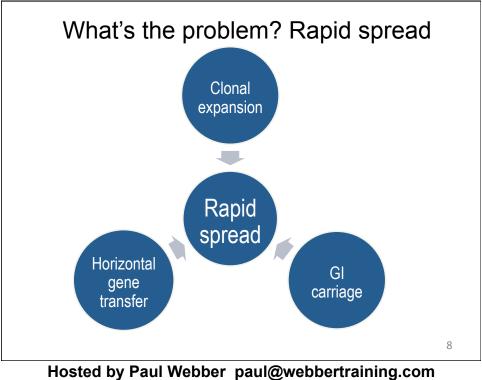
#### Hosted by Paul Webber paul@webbertraining.com www.webbertraining.com



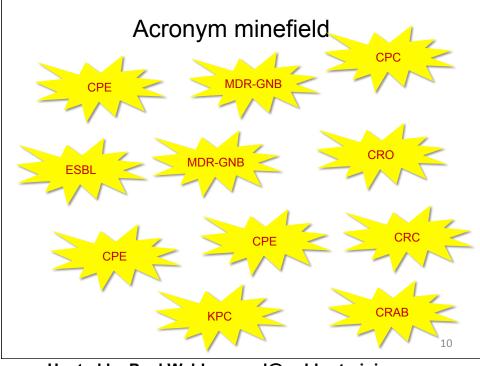


losted by Paul Webber paul@webbertraining.com www.webbertraining.com

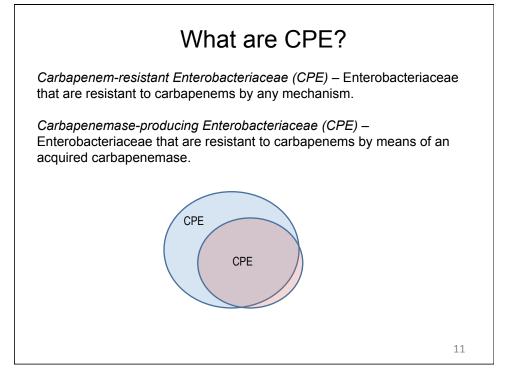
What's the problem? Mortality					
	Enteroba	cteriaceae	Non fermenters		
Organism	AmpC / ESBL	CPE	A. baumannii		
Attributable mortality	Moderate	Massive (>50%)	Minimal		
orr et al. Crit Care Med tel et al. linfect Contro	d 2009;37:1463-1469. I Hosp Epidemiol 2008;29:10	999-1106	7		

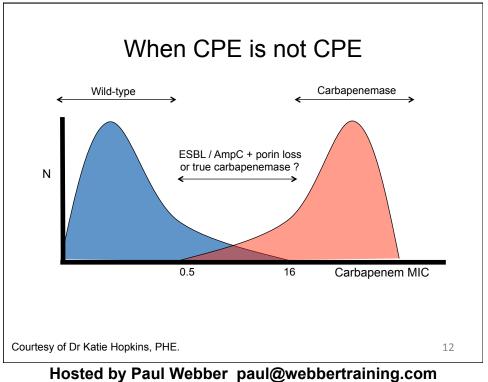




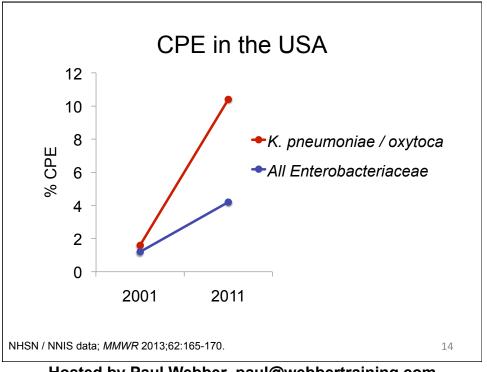


Hosted by Paul Webber paul@webbertraining.com www.webbertraining.com

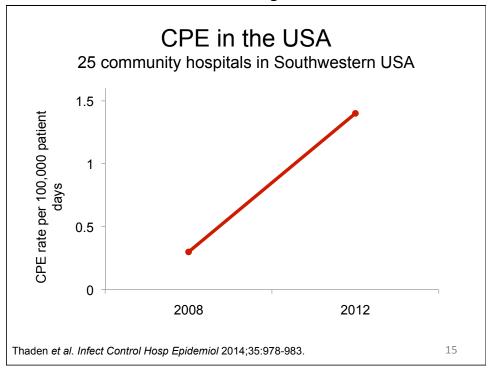


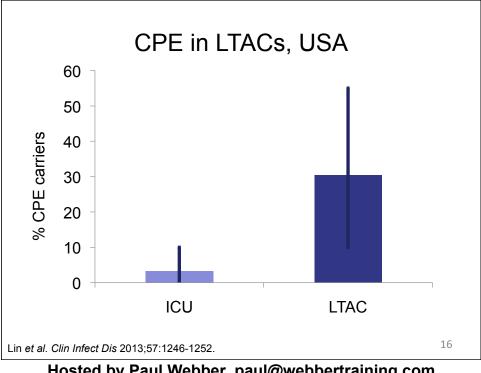


Pathogen	CPE <sup>1</sup>	CPAB <sup>2</sup>	MRSA	VRE	C. difficile
Resistance	+++	+++	+	+	+/-
Resistance genes	Multiple	Multiple	Single	Single	n/a
Species	Multiple	Single	Single	Single	Single
HA vs CA	HA & CA	HA (ICU)	HA	HA	HA
At-risk pts	All	ICU	Unwell	Unwell	Old
Virulence	+++	+/-	++	+/-	+
Environment	+/-	+++	+	++	+++
<ol> <li>Carbapenema</li> <li>Carbapenema</li> </ol>		•		Ϊ.	



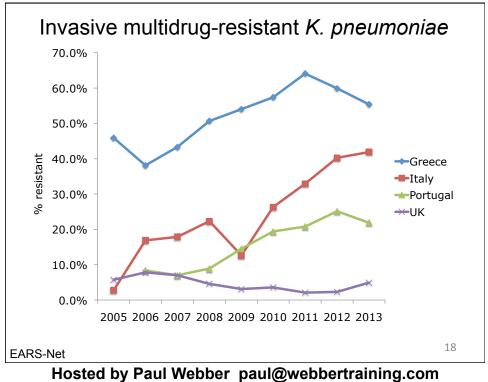
Hosted by Paul Webber paul@webbertraining.com www.webbertraining.com




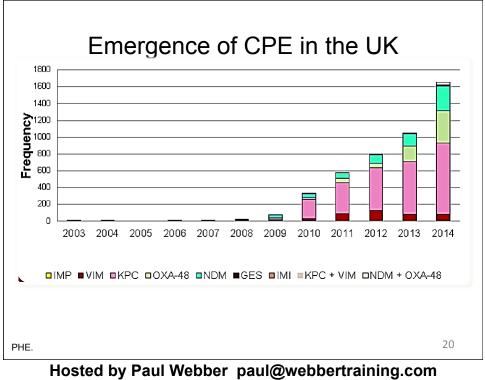


Hosted by Paul Webber paul@webbertraining.com www.webbertraining.com

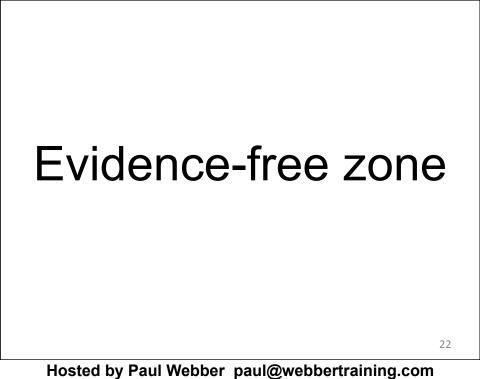
Author	Year	Location	Setting	n patients	n carriers	% carriers
Adler <sup>1</sup>	2015	Israel	CPE carriage in post-acute hospitals, 2008	1147	184	16.0
_	-	-	CPE carriage in post-acute hospitals, 2013	1287	127	9.9
Mack	2014	London	'High-risk' inpatients and admissions.	2077	7	0.3
Rai <sup>2</sup>	2014	East Delhi, India	Outpatients	242	24	9.9
Zhao <u>³</u>	2014	Fujian, China	Stool samples from hospitalized patients	303	20	6.6
Birgand <sup>4</sup>	2014	Paris, France	Patients repatriated or recently hospitalized in a foreign country	132	9	6.8
Kim <sup>5</sup>	2014	Seoul, Korea	ICU admissions	347	1	0.3
Girlich <sup>6</sup>	2014	Morocco	Hospitalized patients	77	10	13.0
Lin <mark>7</mark>	2013	Chicago, USA	Long term acute care hospitals	391	119	30.4
-	-	-	Short stay hospital ICU	910	30	3.3
Villar <u>ª</u>	2013	Buenos Aires, Argentina	Non-hospitalized individuals	164	8	4.9
Kothari <mark>9</mark>	2013	New Delhi, India.	Healthy neonates	75	1	1.3
Day <u>10</u>	2013	Pakistan	Patients attending a military hospital	175	32	18.3
Swaminathan <sup>11</sup>	2013	New York	All admissions to 7 units, including ICU, of 2 hospitals	5676	306	5.4
Nüesch- Inderbinen <sup>12</sup>	2013	Zurich, Switzerland	Healthy community residents and outpatients	605	0	0.0
Armand- Lefèvre <u><sup>13</sup></u>	2013	Paris, France	ICU patients	50	6	12.0
Wiener-Well <sup>14</sup>	2010	Jerusalem, Israel	Hospitalized patients	298	16	5.4



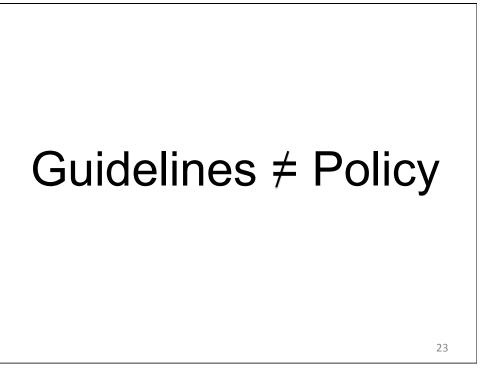


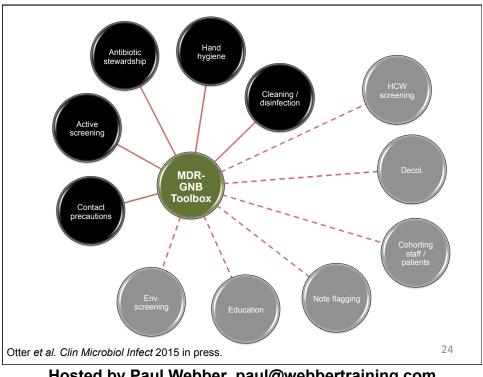




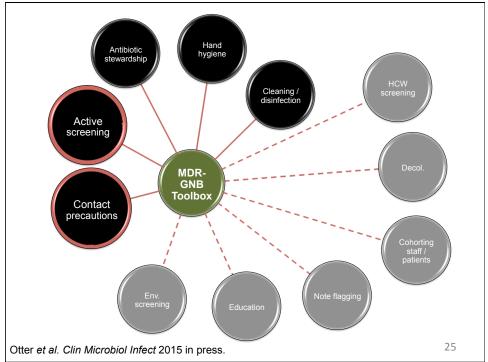


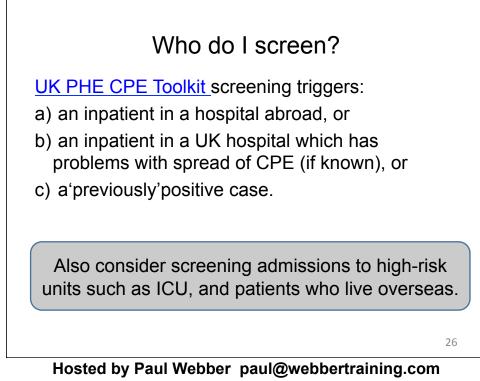
Hosted by Paul Webber paul@webbertraining.com www.webbertraining.com



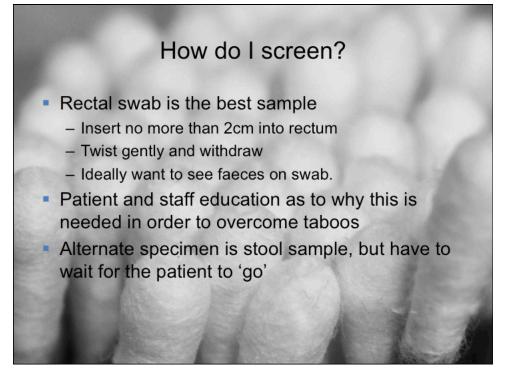


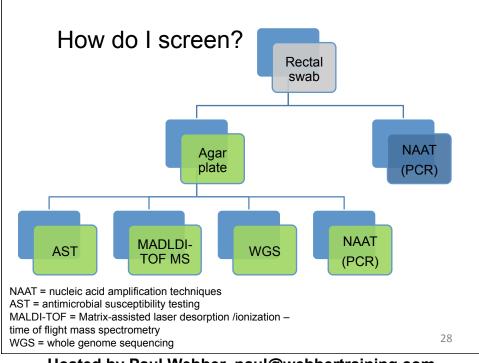
Hosted by Paul Webber paul@webbertraining.com www.webbertraining.com





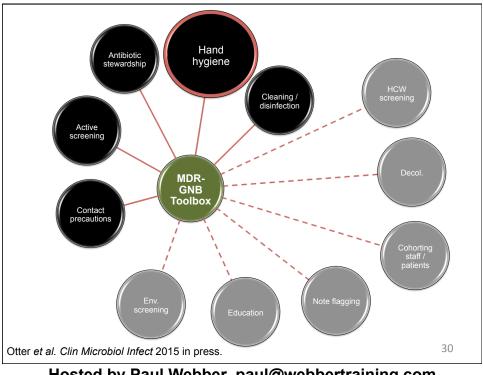
www.webbertraining.com



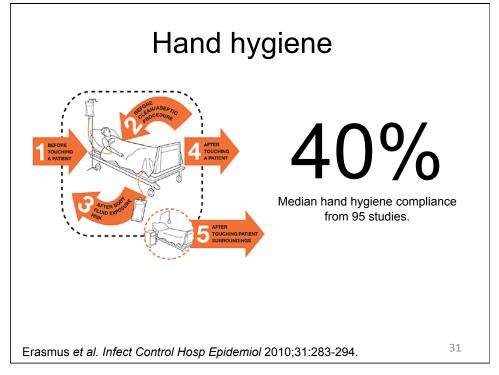


Hosted by Paul Webber paul@webbertraining.com www.webbertraining.com

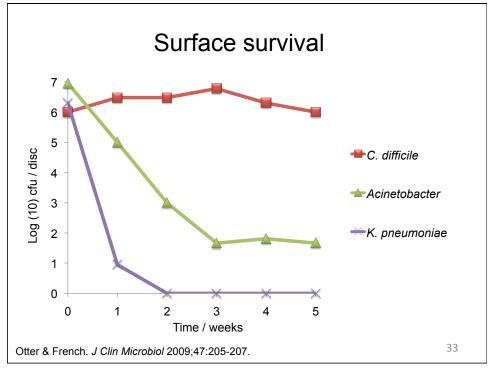
	All MDROs	MRSA	VRE	ESBLs
Baseline trend	-	1	-	-
Hygiene intervention step-change	-	_	_	-
Hygiene intervention trend change	$\downarrow$	$\downarrow$	_	_
Screening step-change	_	_	-	_
Screening trend change	_	1	_	_
Rapid vs. conventional step-change	1	-	_	1
Rapid vs. conventional trend-change	_	_	_	_

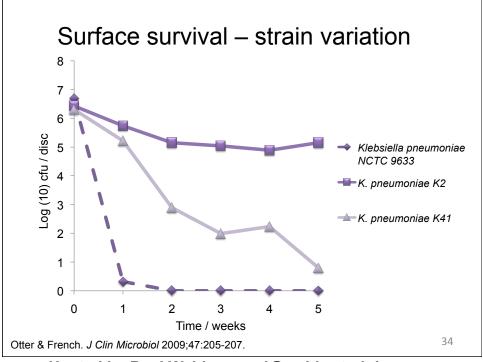


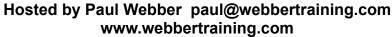
Hosted by Paul Webber paul@webbertraining.com www.webbertraining.com

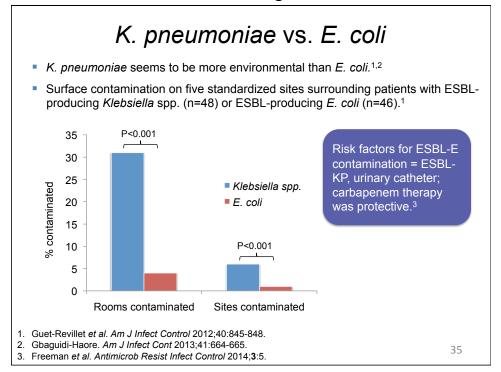


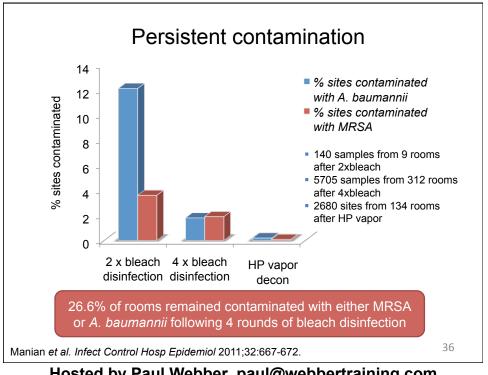




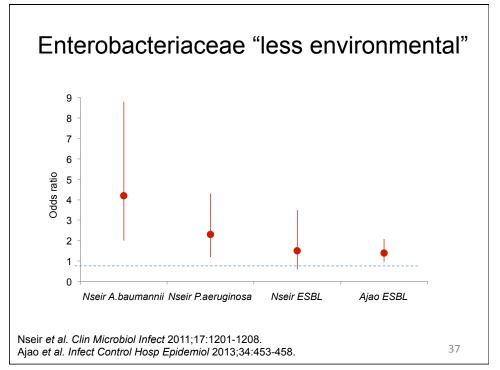


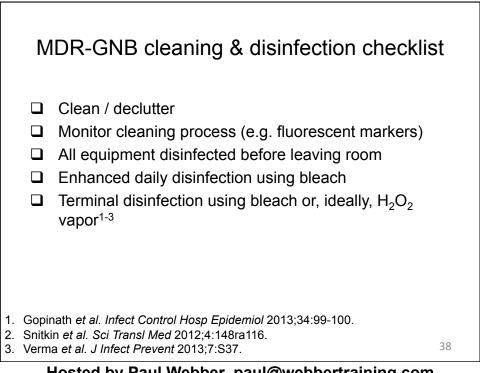




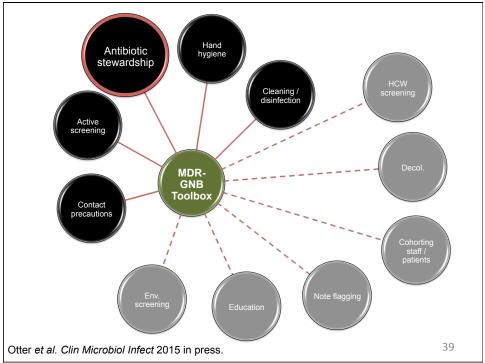


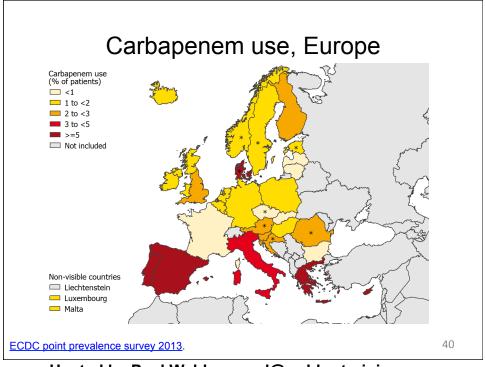
Hosted by Paul Webber paul@webbertraining.com www.webbertraining.com



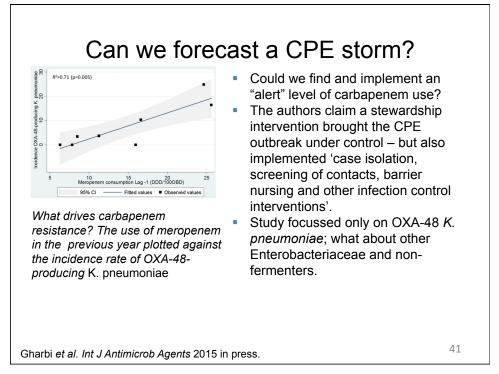


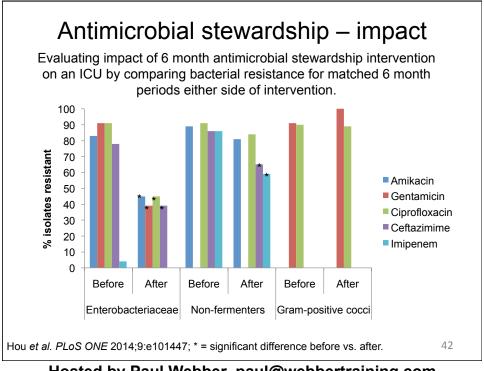
#### Hosted by Paul Webber paul@webbertraining.com www.webbertraining.com



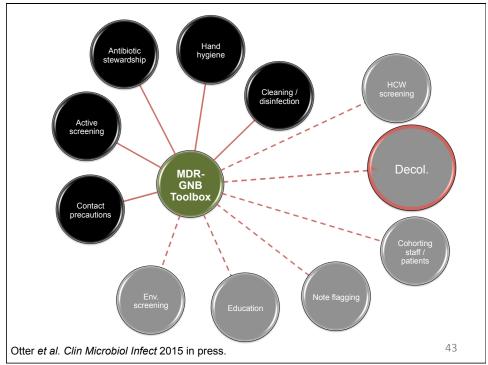


Hosted by Paul Webber paul@webbertraining.com www.webbertraining.com



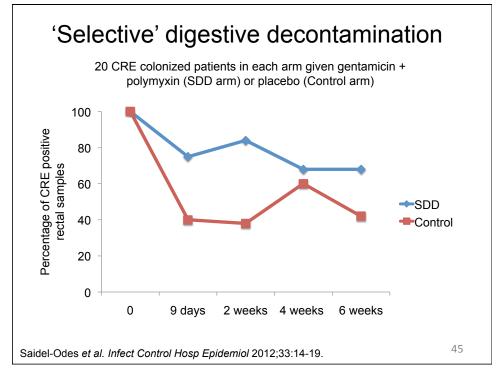


Hosted by Paul Webber paul@webbertraining.com www.webbertraining.com



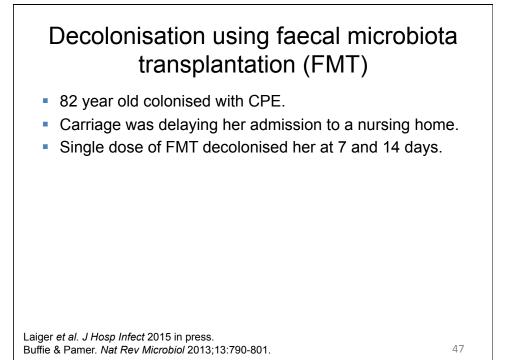
Author	Year	Setting	N pts	Organism	Duration of colonization
Bird <sup>1</sup>	1998	Elderly care facilities, Scotland	38	ESBL K. pneumoniae	Mean 160 days (range 7-548)
Pacio <sup>2</sup>	2003	Long term care facility, USA	8	Resistant Gram- negative rods	Median 77 days (range 47-189)
Zahar <sup>3</sup>	2010	Paediatric hospital, France	62	ESBL Enterobacteriaceae	Median 132 days (range 65-228)
O'Fallon <sup>4</sup>	2009	Long term care facility, USA	33	Resistant Gram- negative rods	Median 144 days (range 41–349)
Zimmerman <sup>5</sup>	2013	Patients discharged from hospital, Israel	97	CRE	Mean 387 days
. Pacio et al. li . Zahar et al . O'Fallon et a	nfect Co I Hosp I. Clin II	fect 1998;40:243-247. ontrol Hosp Epidemiol Infect 2010;75:76-78. nfect Dis 2009;48:1375 m J Infect Control 2013	5-1381.		44

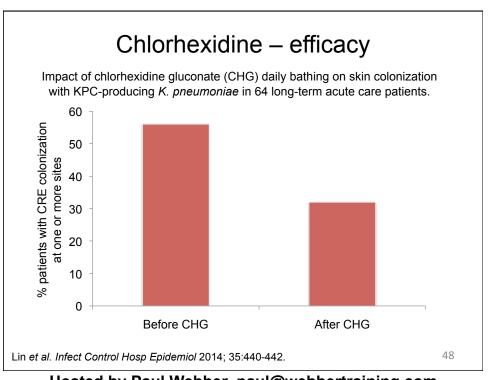
#### Hosted by Paul Webber paul@webbertraining.com www.webbertraining.com

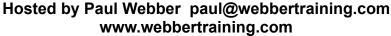


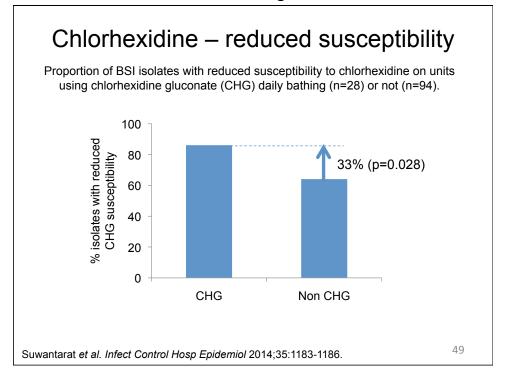


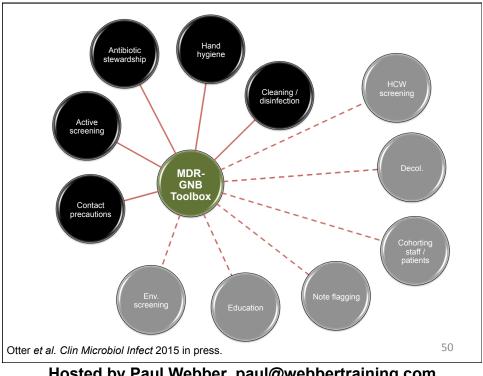
Hosted by Paul Webber paul@webbertraining.com www.webbertraining.com



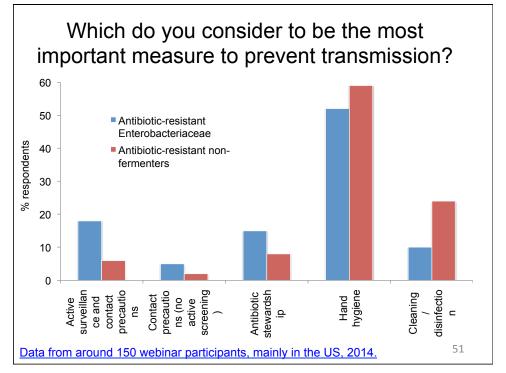


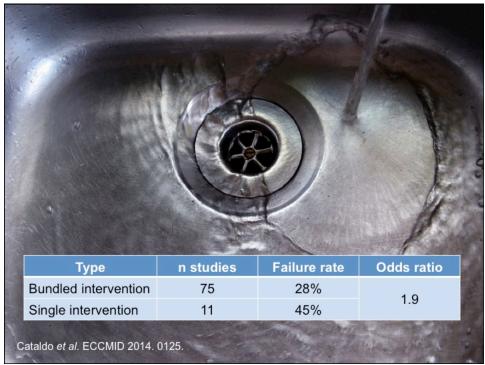




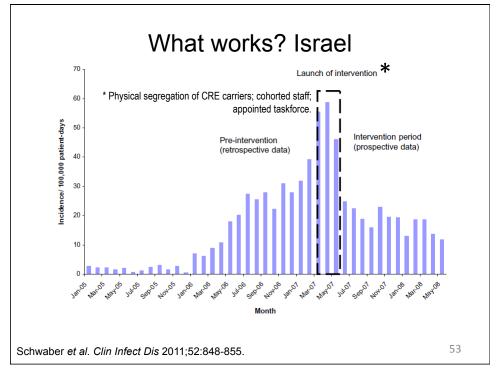


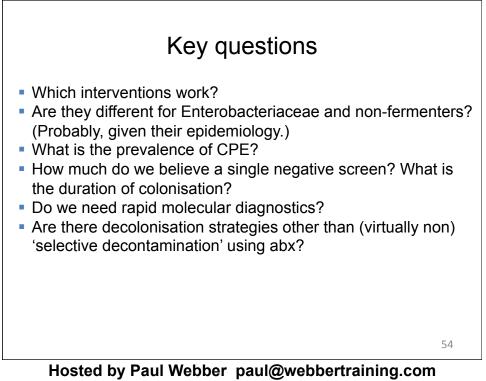
Hosted by Paul Webber paul@webbertraining.com www.webbertraining.com



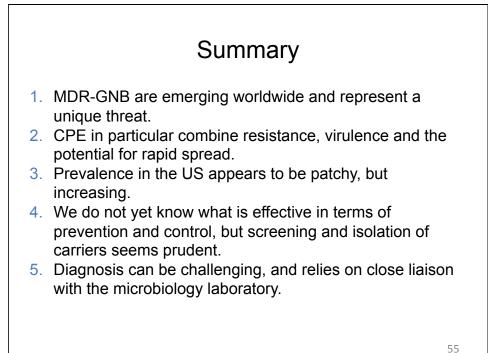


Hosted by Paul Webber paul@webbertraining.com www.webbertraining.com





www.webbertraining.com





www.webbertraining.com



