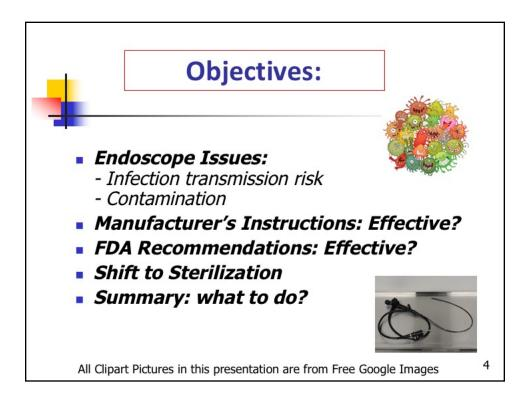
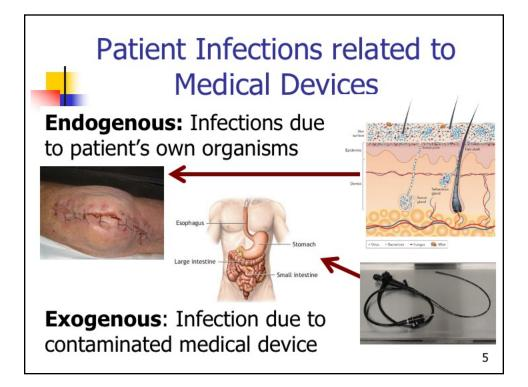
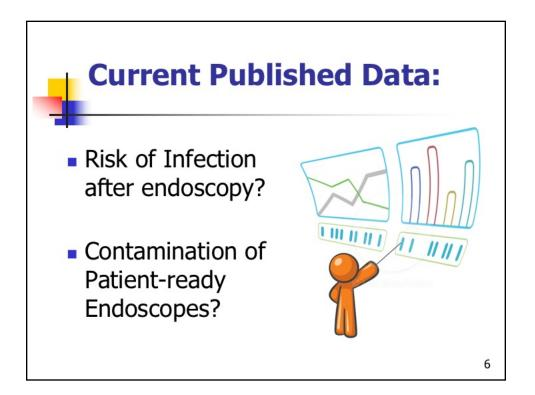


	Disclosu	Ces (over pa	st 24 months)	
	Speaker	Advisory	Research	Consultant
ЗM	√	\checkmark		1
Healthmark		\checkmark	√	1
STERIS			\checkmark	
Ruhof	\checkmark			
J&J	V	\checkmark		1
Olympus	V	\checkmark	√	1
Novaflux		\checkmark		1
Ambu	√			





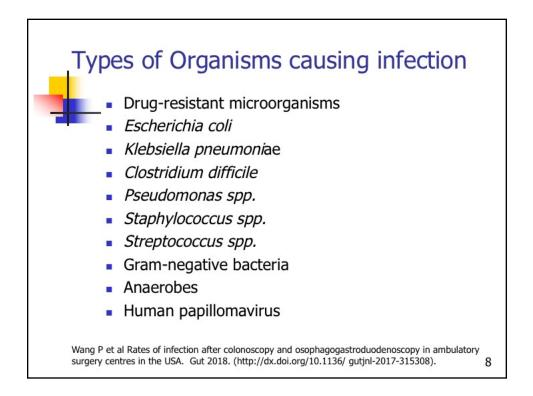




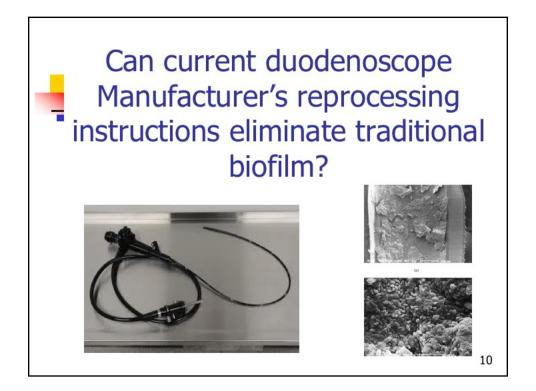
Infection Rates 7 and OGD proc Surgery		Ambulatory
Type of Procedure	Number evaluated	Infections/1000 procedures
Screening colonoscopy	462,068	1.13
Non-screening colonoscopy	914,140	1.57
Osophagogastroduodenoscopy	873,138	3.04
Bronchoscopy	30,116	16.54
Cystoscopy	68,432	4.42
Screening mammogram	647,212	0.61

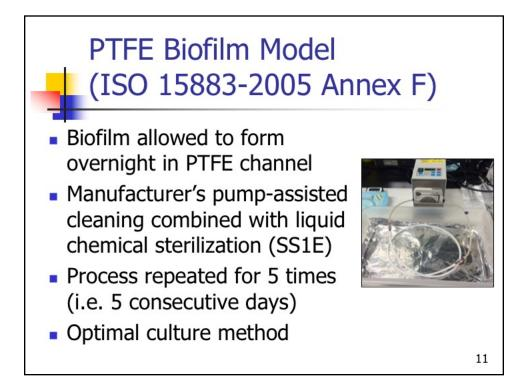
surgery centres in the USA. Gut 2018. (http://dx.doi.org/10.1136/ gutjnl-2017-315308).

7




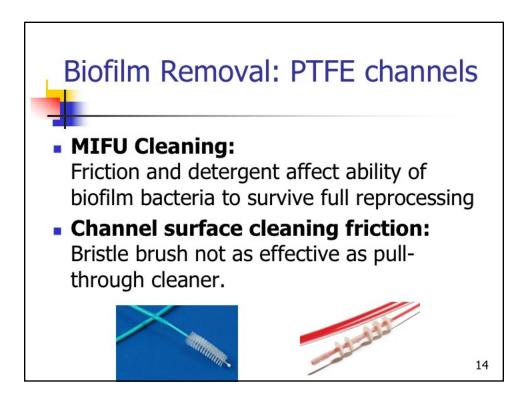
Culture: Neutra	alizer & sample concer	trated by filtration
Organism grown: GI flora	Number of Duodenoscopes	Quantity Range
Yeast	7	6 to 100 CFU
Klebsiella pneumoniae	4	100 to > 100 CFU
Enterobacter cloacae	3	100 to > 100 CFU
Escherichia coli	2	50 to 100 CFU
Klebsiella oxytoca	2	100 to > 100 CFU
Enterococcus faecium	1	1 CFU
Enterococcus faecalis	1	100 CFU
Pseudomonas aeruginosa	1	100 CFU
Staphylococcus aureus	1	> 100 CFU

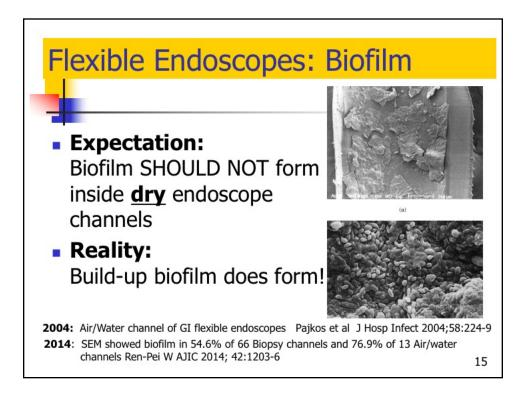


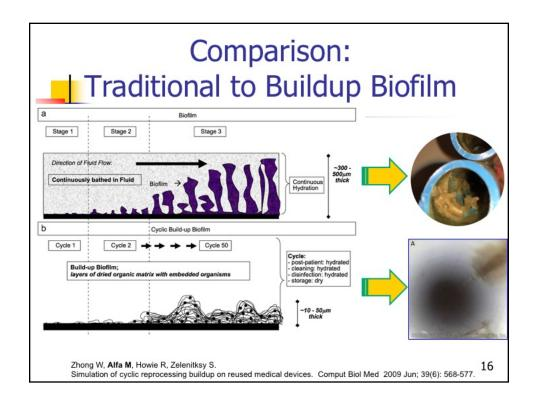


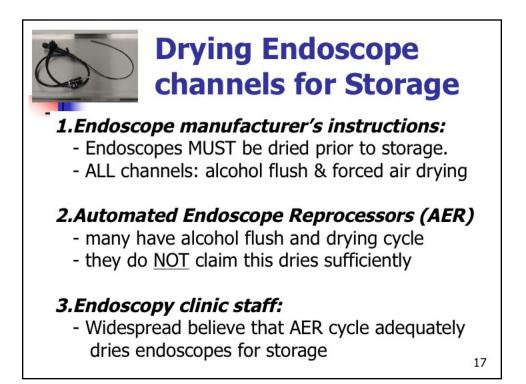
Five Repea	ted Rounds	of Reproc	essing
Test Condition	<i>E.faecalis</i> Log ₁₀ CFU/cm ²	<i>P.aeruginosa</i> Log ₁₀ CFU/cm ²	Protein ug/cm ²
1. <u>Positive control</u> No cleaning No AER	7.72 (0.09)	9.10 (0.09)	172.31 (13.30)
2. Enzymatic Det. Bristle brush, AER: SS1E	< LD	< LD	4.60 (0.58)
3. Enzymatic Det Pull-through AER: SS1E	< LD	< LD	2.13 (2.07)
4 <u>. Non Enzymatic</u> Bristle brush AER: SS1E	2.24 (0.00)	2.24 (0.00)	5.18 (1.50)
5 <u>. Non Enzymatic</u> Pull-through AER: SS1E	0.008 (0.08)	0.026 (0.44)	4.31 (3.14)
Alfa et al 2017 ICHE			12

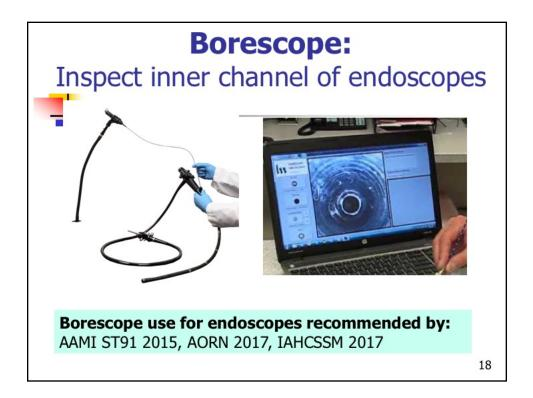


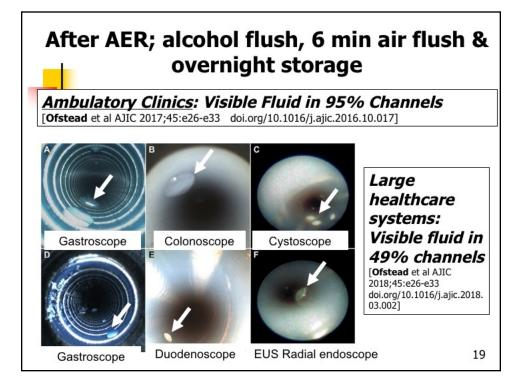


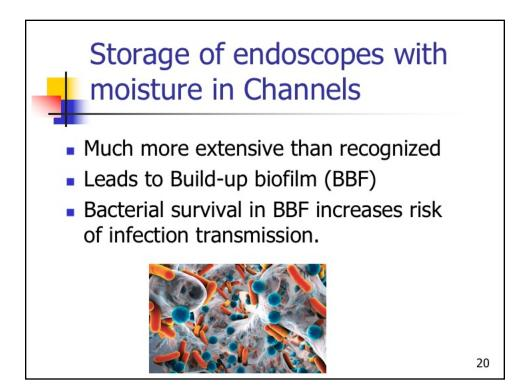




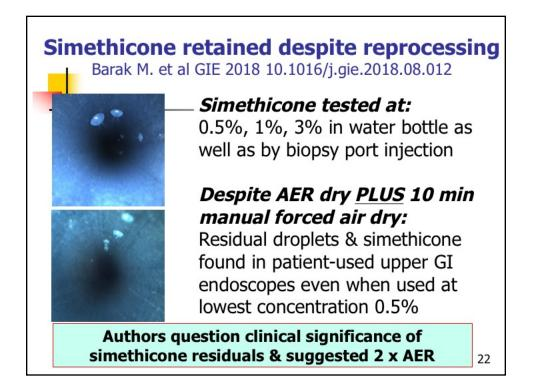


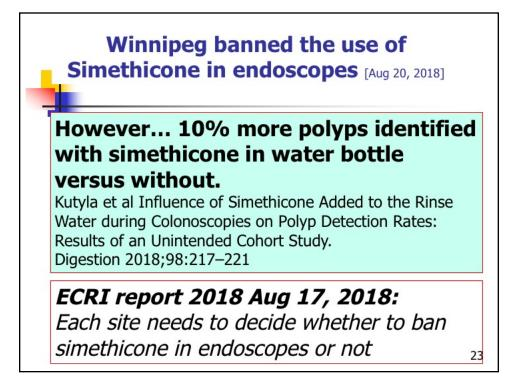




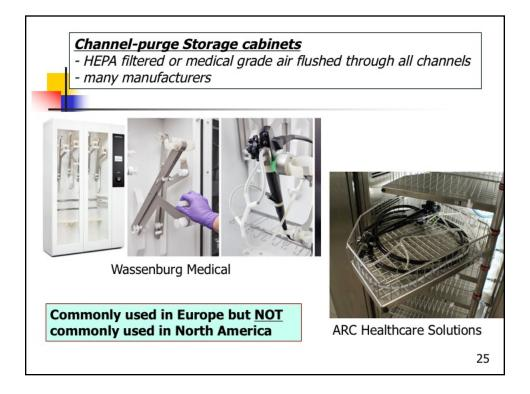




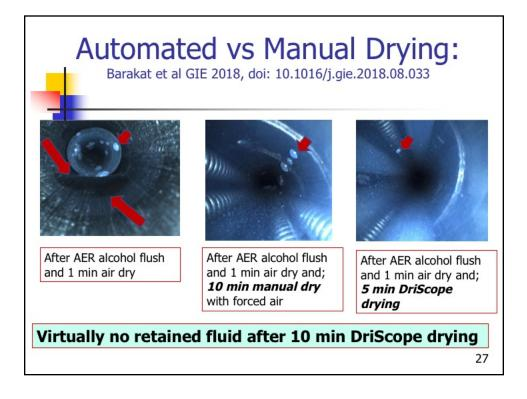


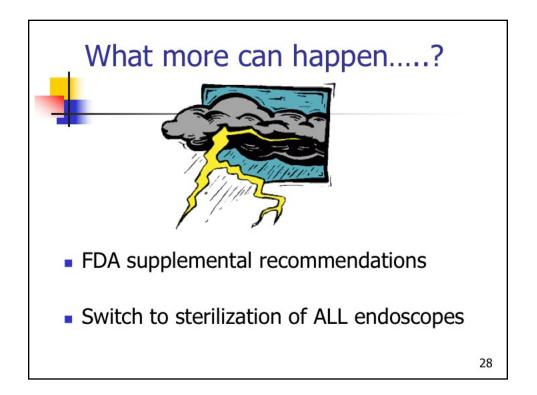


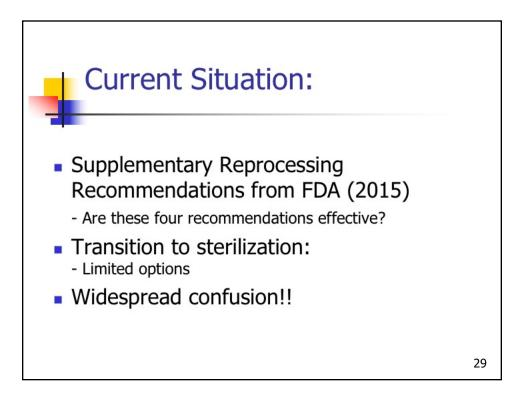




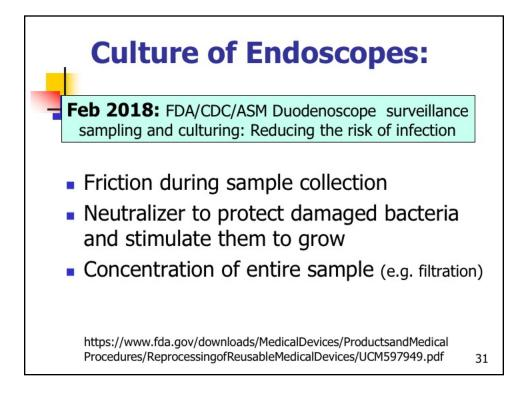


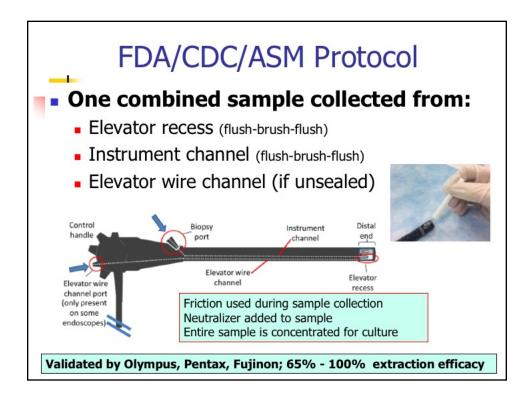


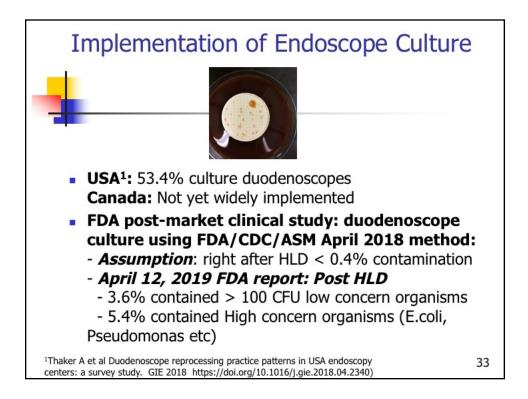


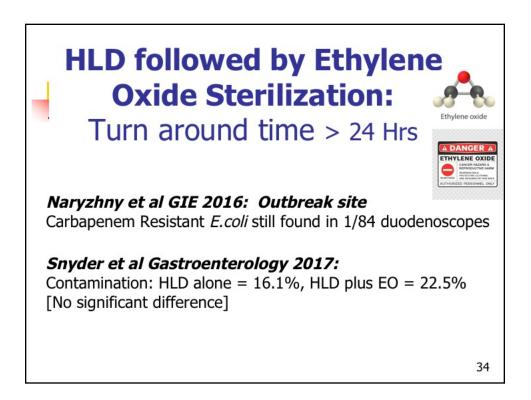


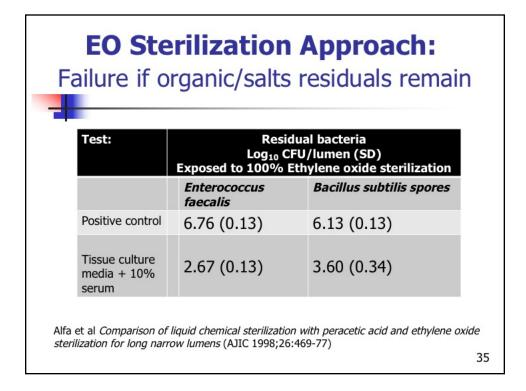


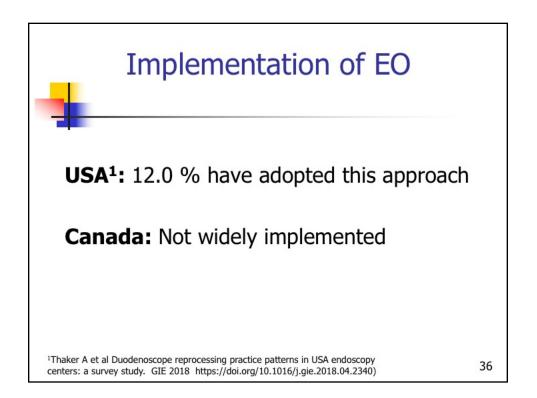






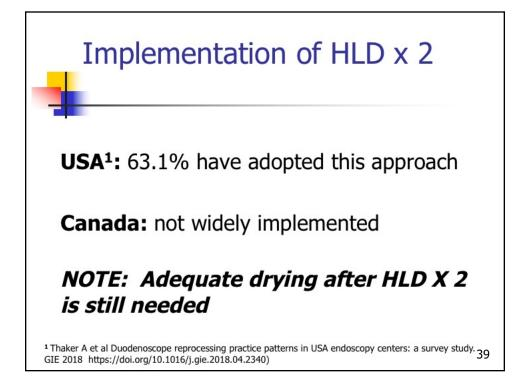






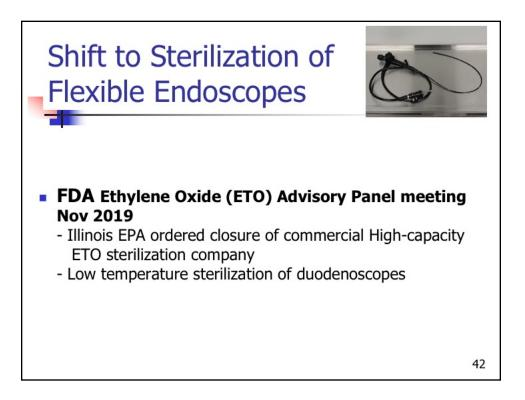


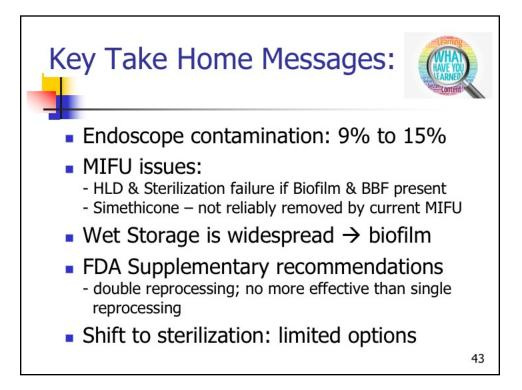




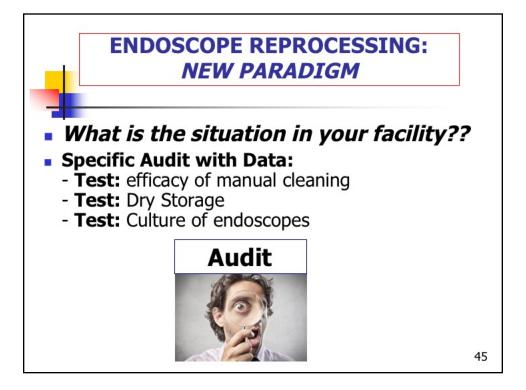


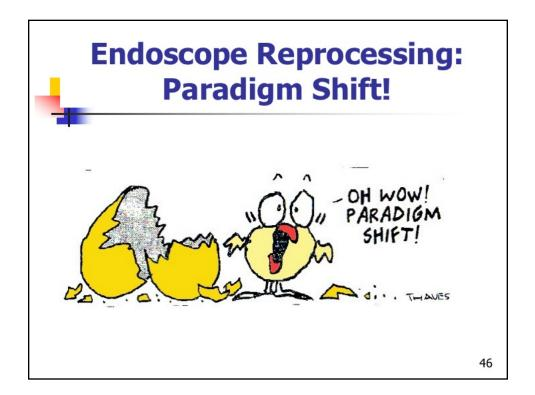












W	ww.webbertraining.com/schedulep1.php
October 16, 2019	(South Pacific Teleclass) SELF-REPORTED BEHAVIORS AND PERCEPTIONS OF AUSTRALIAN PARAMEDICS IN RELATION TO HAND HYGIENE AND GLOVING PRACTICES IN PARAMEDIC-LED HEALTHCARE Speaker: Prof. Nigel Barr, University of the Sunshine Coast, Australia
October 24, 2019	INFECTION CONTROL ISSUES IN HEALTHCARE CONSTRUCTION, PART 2 – NEW BUILDS Speaker: Andrew Streifel, University of Minnesota
November 7, 2019	HEALTHCARE-ASSOCIATED PNEUMONIA THAT IS NOT VENTILATOR- ASSOCIATED: BIG PROBLEM, BUT GUIDELINE-FREE ZONE Speaker: Martin Kiernan, University of West London
November 12, 2019	(FREE European Teleclass) THE ROLE OF CLEANERS IN INFECTION PREVENTION - NEGLECTED FRONT LINE WORKERS IN HEALTHCARE FACILITIES Speaker: Prof. Wendy Graham, London School of Hygiene & Tropical Medicine, and Claire Kilpatrick, The Soapbox Collaborative Sponsored by the World Surgical Infection Society WSIS

